# Students' stations floors 1-3

3<sup>rd</sup> FLOOR

#### **SPATIAL STATION** (3rd floor - J)

Character: Desktop work, different levels/scales/types of working

2<sup>nd</sup> FLOOR

#### VISUALIZATION STATION (2nd floor - O)

Character: Light and airy studio space, suitable for producing art, needs additional storage space

### ARTIFACT STATION (2nd floor - E)

Character: Desktop work for arts and crafts, needs additional storage space

1st FLOOR

**DIGITAL STATION** (1st floor - P)

Character: Computer based working

## STATION OF NEW OPENINGS (3rd floor -

Character: Desktop work, different levels/scales/types of working

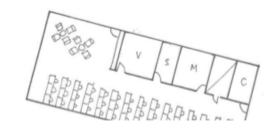
### VIRTUAL STATION (2nd floor - M)

Character: Examining virtual content, easily customizable for different group sizes

### POP UP STATION (2nd floor - K)

Character: Easily customizable for different occasions

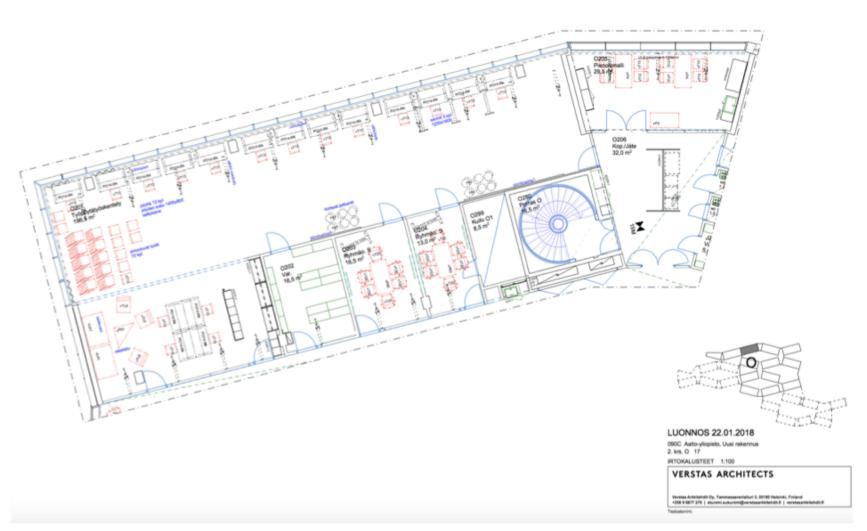
### INTERACTION STATION (2nd floor - L)



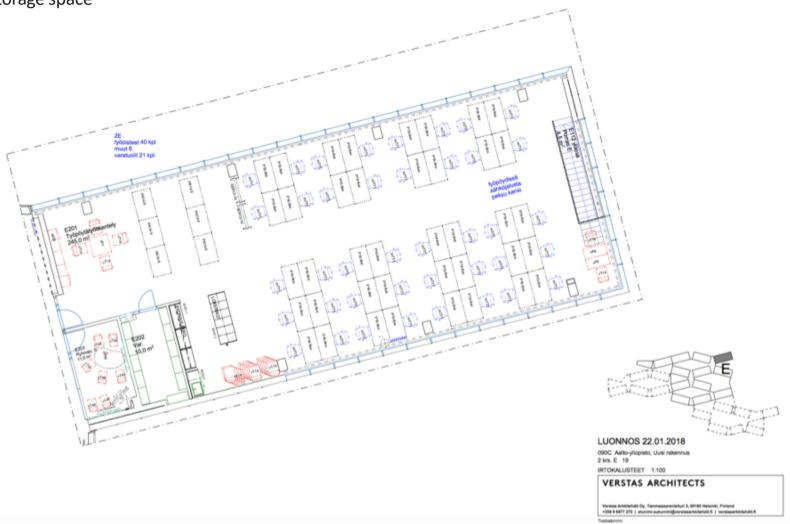
Character: Computer based working



Character: Light and airy studio space, suitable for producing art, needs additional storage space



Character: Desktop work for arts and crafts, needs additional storage space



Character: Examining virtual content, easily customizable for different group sizes



# POP UP STATION (2nd floor - K)

Character: Easily customizable for different

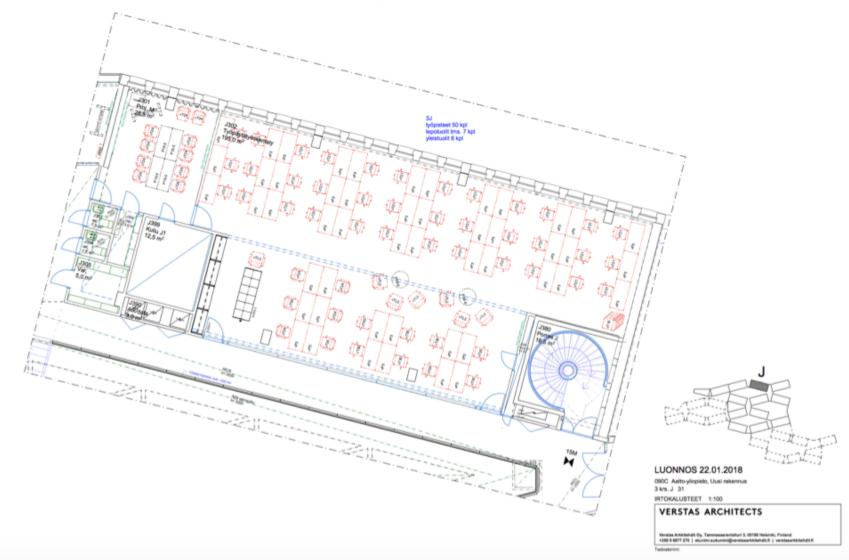
occasions



2. krs. K 21



SPATIAL STATION (3rd floor - J) 3 krs. J 31



STATION OF NEW OPENINGS (3rd floor - K)

